











WELCOME

Riverside Village, offers the market with Plot & Plan homes in a secure environment, flanked by the Bokramspruit River Corridor & SANParks green belts. With only eight opportunities launched to the market, this is a limited opportunity to own a brand-new home in coastal Kommetjie.

Located inside a secure environment in a great location, our plot & plan homes are perfect for family living, a rental investment opportunity or a holiday home within 1km from Long Beach.

With units offering an abundance of features, intimate gardens and a great location, these plot and plan homes present a special offering to the property market.





ARTIST'S IMPRESSION ONLY. ALL PLANS, ELEVATIONS AND AREAS ARE SUBJECT TO FINAL ADJUSTMENTS BY ARCHITECT AND MUNICIPAL/BUILDING REGULATIONS.

LOCATION

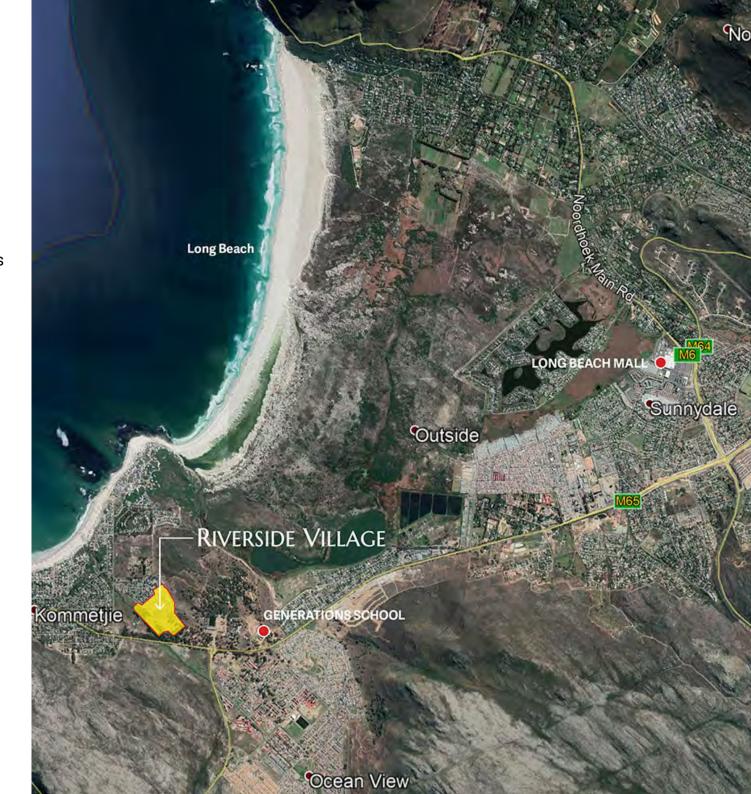
Perfectly located to take advantage of the very best that the South Peninsula has to offer, Kommetjie is fast becoming a leader in the "Zoom Town" boom, making this the ideal work from home destination.

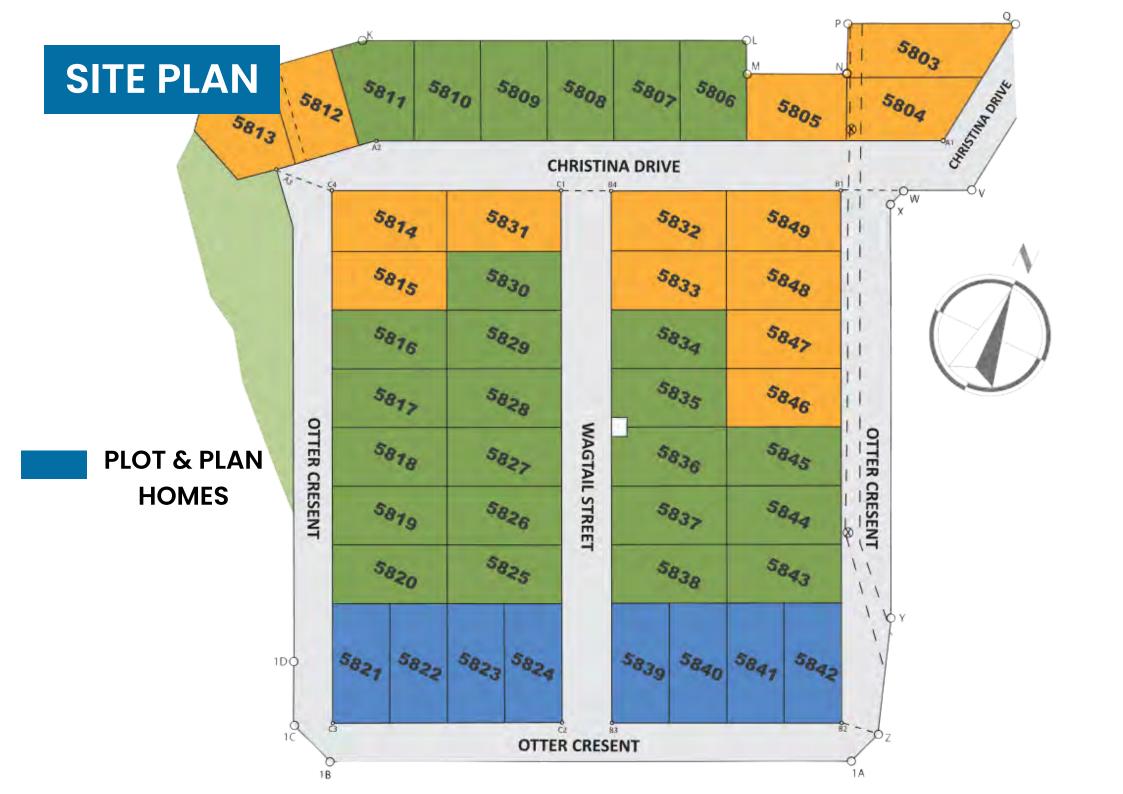
Centrally positioned, Riverside Village offers you the best of both worlds, village life in a small town with the convenience of easy access to essential amenities, such as world class schools, shopping centres and a multitude of recreational outdoor and artisanal offerings.

The historic Imhoff Farm is a short drive away and the much loved Long Beach is less than a kilometre from the estate, with Table Mountain National Park on your doorstep.

Enjoy these near-by amenities:

- Generation Schools Imhoff
- Imhoff Waldorf school
- Imhoff Farm
- KoWork @ Imhoff
- Kommetjie Primary School
- Long Beach 1 km distance.
- Sun Valley Mall
- Long Beach Mall
- Long Beach Medical Centre
- Slangkop Light House





FLOOR PLANS









148 - 157







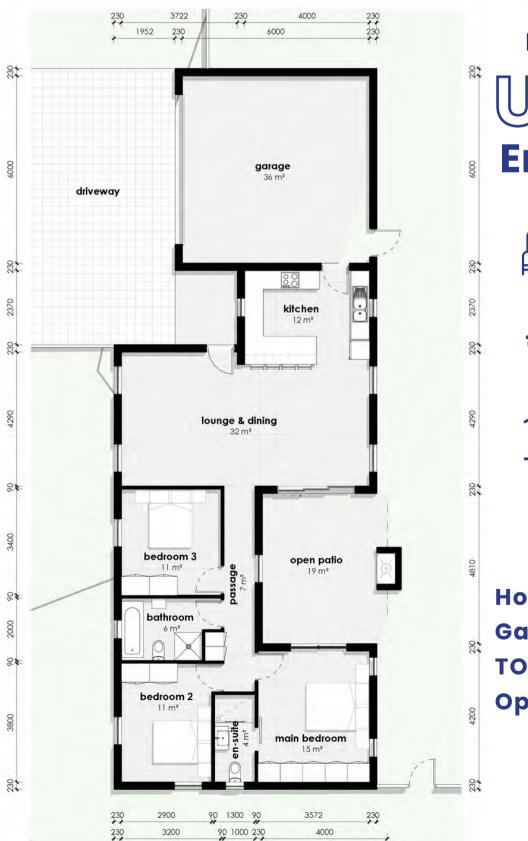


Discover unparalleled elegance in Riverside Village, where each home is a testament to modern design and craftsmanship. Foundations engineered for durability ensure your peace of mind, while elite roof tiles and powder-coated aluminium windows showcase contemporary style. Luxurious 600x600mm Gres porcelain tiles pave the interiors, and the kitchen comes alive with PG Bison cabinetry, engineered stone countertops, and top-tier Bosch appliances for a flawless culinary experience. Bathrooms are a blend of sophistication with Hansgrohe fittings and frameless glass showers, set against the backdrop of energy-efficient, solar-powered hot water systems. The exterior offers a serene retreat with beautifully landscaped gardens and built-in braai with patio, inviting both entertainment and introspection. Welcome to a home where luxury, sustainability, and attention to detail create a living experience beyond compare.

ARTIST'S IMPRESSION ONLY, ALL PLANS, ELEVATIONS AND AREAS ARE SUBJECT TO FINAL ADJUSTMENTS BY ARCHITECT AND MUNICIPAL/BUILDING REGULATIONS.







R3 975 000

UNIT

Erf 5821



3



2



2

Home: 113m²

Garage: 42m²

TOTAL: 155m²

Open patio: 19m²





R4 055 000



UNIT 2

Erf 5822



3



2



2

Home: 113m²

Garage: 42m²

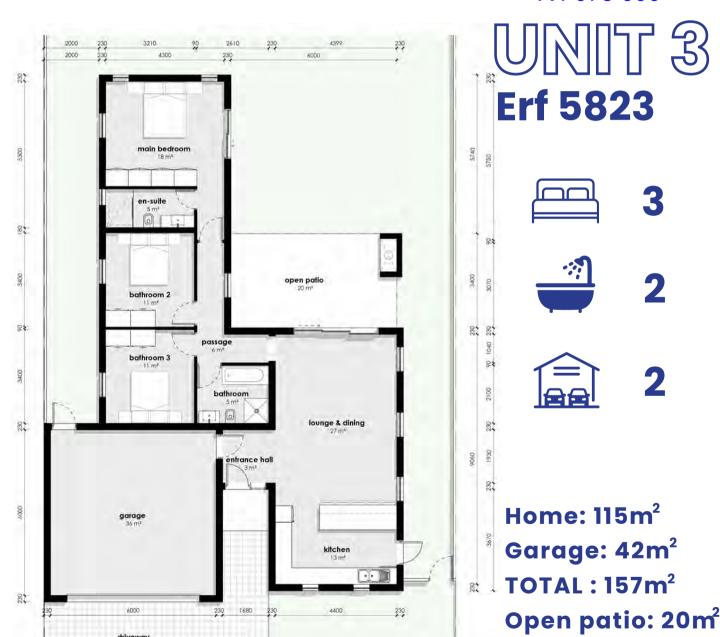
TOTAL: 155m²

Open patio: 15m²





R4 075 000





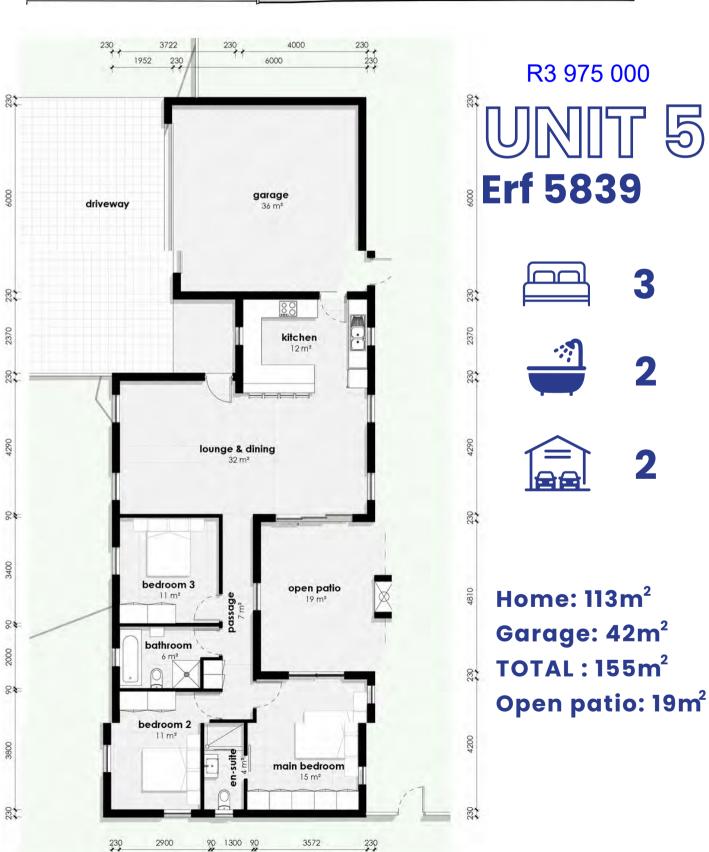




90 1300 90







90 1000 230

RIVERSIDE VILLAGE

KOMMETJIE · CAPE TOWN





UNIT 6

Erf 5840

R 3 995 000



3



2



2

Home: 106m

Garage: 42m²

TOTAL: 148m²

Open patio: 17m²

RIVERSIDE VILLAGE

KOMMETJIE · CAPE TOWN





UNIT 7 Erf 5841

R4 075 000



3



2



2

Home: 113m²

Garage: 42m²

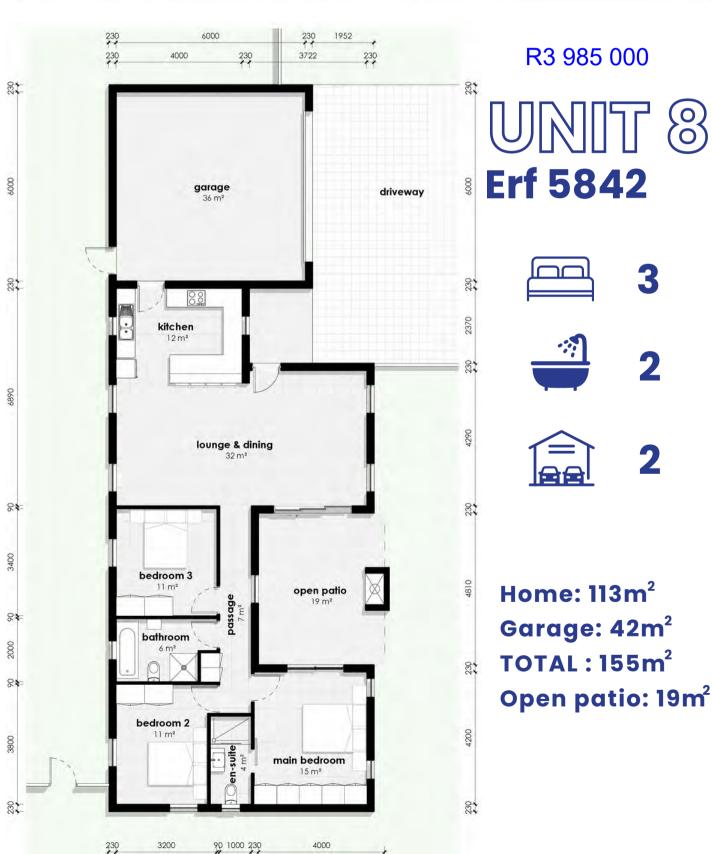
TOTAL: 155m²

Open patio: 15m²



KOMMETJIE · CAPE TOWN





90 1300 90



RIVERSIDE VILLAGE

KOMMETJIE · CAPE TOWN